



Bath Screen

SINGLE AND DUAL PANEL BATH SCREEN SYSTEMS





POWDER COATING

✓ ANODISING
✓ EXTRUSION

CHROME COMPONENT

GOLD PLATING COMPONENT

SAFETY GLASS







201 - 205 Browns Road Noble Park North VIC 3174 Telephone: 03 9795 4444 Toll Free: 1800 334 070 Facsimile: 03 9795 4966 NSW BRANCH

2 / 11 Deadman Road Moorebank NSW 2170 Telephone: 02 9600 6600 Facsimile: 02 9600 9911 A.C.N. 006 422 500 WA BRANCH

DIAS ALUMINIUM PRODUCTS PTY. LTD.

73 - 75 Catalano Circuit Canning Vale WA 6155 Telephone: 08 9456 4044 Facsimile: 08 9456 4344 A.B.N. 96 299 380 495 QLD BRANCH

40 - 42 Newheath Drive Arundel QLD 4214 Telephone: 07 5500 0788 Facsimile: 07 5500 0799

FREESTYLETM BATH SCREEN SINGLE & DUAL PANEL

PRE-FABRICATED FRAMELESS BATH SCREEN SYSTEM

PRODUCT SPECIFICATION

FEATURING: FRBSSP: Freestyle Bath Screen Single Panel

FRBSDP: Freestyle Bath Screen Dual Panel



201 - 205 Browns Road Noble Park North VIC 3174 Telephone: 03 9795 4444 Toll Free: 1800 334 070 Facsimile: 03 9795 4966

NSW BRANCH

2 / 11 Deadman Road Moorebank NSW 2170 Telephone: 02 9600 6600 Facsimile: 02 9600 9911

A.C.N. 006 422 500 WA BRANCH

DIAS ALUMINIUM PRODUCTS PTY. LTD.

73 - 75 Catalano Circuit Canning Vale WA 6155 Telephone: 08 9456 4044 Facsimile: 08 9456 4344 A.B.N. 96 299 380 495 QLD BRANCH

40 - 42 Newheath Drive Arundel QLD 4214 Telephone: 07 5500 0788 Facsimile: 07 5500 0799

FREESTYLETM BATH SCREEN SINGLE & DUAL PANEL

PRE-FABRICATED FRAMELESS BATH SCREEN SYSTEM

PRODUCT SPECIFICATION

INTRODUCTION

Due to ever increasing demand we are pleased to announce the re-release of the **Freestyle™ Bath Screen** systems range. The stylish **Freestyle™ Bath Screen** system is available in single panel or dual panel configurations, both carry a 5 year product guarantee on components and frames.

Proudly Australian Made, both FRBSSP: Freestyle Bath Screen Single Panel and the FRBSDP: Freestyle Bath Screen Dual Panel products are highly functional and aesthetically pleasing in design, exceptionally quick and easy to install and represent excellent value for money.

The FRBSSP: Freestyle Bath Screen Single Panel and the fully articulated FRBSDP: Freestyle Bath Screen Dual Panel architectural designs are exceptionally versatile and offer a great range of product features; safety, quality, ease of adjustment and installation. Please refer to the "features and benefits" schedule for complete details.

The FRBSSP: Freestyle Bath Screen Single Panel is available in Almond Cream (AC) & White (WH) powder coat and Bright Natural (BN) and Matt Natural (MN) anodised finishes ex-stock.

FRBSDP: Freestyle Bath Screen Dual Panel is available in a combination of Almond Cream (AC) & White (WH) powder coat and Bright Natural (BN) and Matt Natural (MN) anodised finishes with Chrome (CP), Satin Chrome (SC) and Gold Plate (GP), White (WH) and Almond Cream (AC) hinge finishes.

Special sizes and or colours are available on request. Please contact your Dias Sales Manager or Customer Service Sales Administration Representative for further details.

CONTENTS	PAGE (S)
Introduction	1
Brochure	Insert
Standard Configuration & General Specifications Single Panel Dual Panel	2 - 3
Technical Specification	4
Features & Benefits	5
General Assembly Schedules Single Panel Dual Panel	6
Installation Instructions	7 - 8
Price List - 01/11/2013	9
Order Sheet	10
Order Sheet & Price List - 01/11/2013: Brochure(s) & Artwork	11



201 - 205 Browns Road Noble Park North VIC 3174 Telephone: 03 9795 4444 Toll Free: 1800 334 070 Facsimile: 03 9795 4966

VIC 3174 2 / 11 Deadman Road 795 4444 Moorebank NSW 2170 0 334 070 Telephone: 02 9600 6600 795 4966 Facsimile: 02 9600 9911

A.C.N. 006 422 500

NSW BRANCH

1 Deadman Road

1 Deadman Road

1 Deadman Road

1 Deadman Road

73 - 75 Catalano Circuit Canning Vale WA 6155 Telephone: 08 9456 4044 Facsimile: 08 9456 4344

DIAS ALUMINIUM PRODUCTS PTY. LTD.

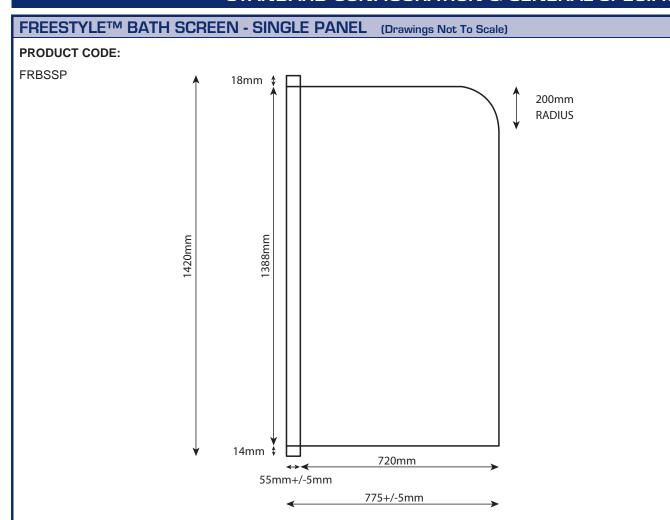
A.B.N. 96 299 380 495 **QLD BRANCH**

40 - 42 Newheath Drive Arundel QLD 4214 Telephone: 07 5500 0788 Facsimile: 07 5500 0799

FREESTYLETM BATH SCREEN SINGLE & DUAL PANEL

PRE-FABRICATED FRAMELESS BATH SCREEN SYSTEM

STANDARD CONFIGURATION & GENERAL SPECIFICATIONS



SINGLE PANEL:

(SWINGS THROUGH 180°)

Provides easy entry/exit to shower area.

Bath Screen easily and conveniently swings to locate at 90° and 180° against bathroom wall, both to the inside and outside of the bath, to maximise use of bathroom area.

Provides for a drier, safer bathroom floor.

Easy to clean.

Dimensions: 1420mm high x 775mm (+/- 5)mm wide (finished size)

10mm wall channel adjustment for out-of-square installations

Weight: 15kg (Excludes packaging)



201 - 205 Browns Road Noble Park North VIC 3174 Telephone: 03 9795 4444 Toll Free: 1800 334 070 Facsimile: 03 9795 4966

NSW BRANCH

2 / 11 Deadman Road Moorebank NSW 2170 Telephone: 02 9600 6600 Facsimile: 02 9600 9911

A.C.N. 006 422 500 WA BRANCH

DIAS ALUMINIUM PRODUCTS PTY. LTD.

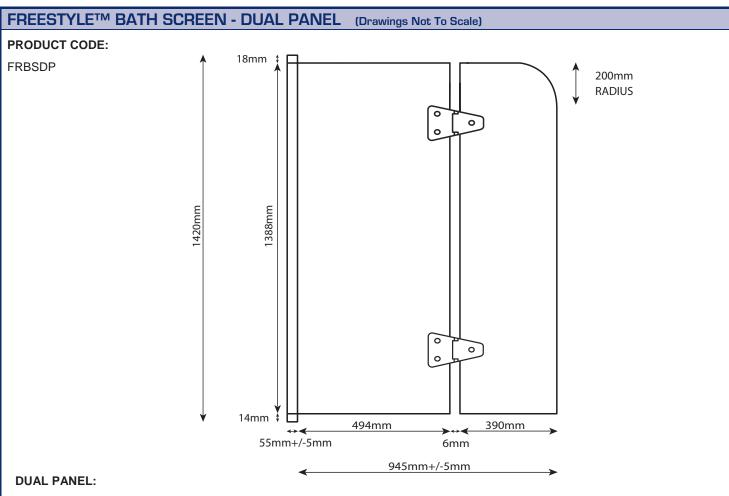
73 - 75 Catalano Circuit Canning Vale WA 6155 Telephone: 08 9456 4044 Facsimile: 08 9456 4344 A.B.N. 96 299 380 495 **QLD BRANCH**

40 - 42 Newheath Drive Arundel QLD 4214 Telephone: 07 5500 0788 Facsimile: 07 5500 0799

FREESTYLETM BATH SCREEN SINGLE & DUAL PANEL

PRE-FABRICATED FRAMELESS BATH SCREEN SYSTEM

STANDARD CONFIGURATION & GENERAL SPECIFICATIONS



(PANELS 1 & 2 SWING THROUGH 180° & 205° RESPECTIVELY)

Provides easy entry/exit to shower area.

Bath Screen easily and conveniently swings to locate at 90° and 180° against bathroom wall, both to the inside and outside of the bath, to maximise use of bathroom area.

First panel swings through 180° and second fully articulated panel folds both partially inwards (25°) and completely outwards (180°) for convenient fold away and/or additional splash resistance as required.

Provides for a drier, safer bathroom floor.

Easy to clean.

Dimensions: 1420mm high x 945 (+/- 5)mm wide (finished size)

Wall Panel: 543mm wide; Articulated Panel: 390mm wide

10mm wall channel and 4mm hinge adjustment for out-of-square

installations.

Weight: 19kg (Excludes packaging)



201 - 205 Browns Road Noble Park North VIC 3174 Telephone: 03 9795 4444 Toll Free: 1800 334 070 Facsimile: 03 9795 4966

NSW BRANCH

2 / 11 Deadman Road Moorebank NSW 2170 Telephone: 02 9600 6600 Facsimile: 02 9600 9911

A.C.N. 006 422 500 **WA BRANCH**

DIAS ALUMINIUM PRODUCTS PTY. LTD.

73 - 75 Catalano Circuit Canning Vale WA 6155 Telephone: 08 9456 4044 Facsimile: 08 9456 4344 A.B.N. 96 299 380 495 QLD BRANCH

40 - 42 Newheath Drive Arundel QLD 4214 Telephone: 07 5500 0788 Facsimile: 07 5500 0799

FREESTYLETM BATH SCREEN SINGLE & DUAL PANEL

PRE-FABRICATED FRAMELESS BATH SCREEN SYSTEM

TECHNICAL SPECIFICATION SCHEDULE

CRITERIA	SPECIFICATION
Frame-Aluminium Extrusion	
Temper:	T5
Typical Wall Thickness:	1.2mm, 1.3mm
Alloy:	6060, 6063 (6463 trim where specified)
Australian Standard No(s):	AS 1866
Powder Coating	
Colour Range:	7 Standard Colours (special colours and finishes available on request)
Paint:	Akzo Nobel, Dulux, Jotun and Valspar
Thickness:	50-70 micron (varies by colour)
Application:	Electromagnetic Oven Baking to 200°C
Australian Standard No(s):	AS3715: Metal Finishing – Thermoset Powder Coatings for Architectural Applications.
International Standard Ref:	Qualicoat
Indicative Gloss Level:	7% - 90% (dependent on colour)
Hardness:	Н
Nominal Film Thickness:	60 Microns
Anodising	
Colour Range:	7 Standard Colours/Finishes (i.e. Matt Natural [MN], Matt Gold [MG] , Matt Bronze [MB] , Bright Natural [BN] , Bright Gold [BG] , Bright Bronze [BB] , Bright Satin [BS]. Over 25 Special Colours/Finishes available on Request
Thickness:	BN : 5-7, MN, BG, BS, MG : 7-10, BB, MB : 10 microns
Australian Standard No(s):	AS1231 (International Standard: Qualanod)
Indicative Gloss Level:	85% - 100%
Hardness:	7H(+) [§]
Nominal Film Thickness:	On Specification (10/20 Interior, 15/25 Exterior)
Componentry	
Pivot Blocks:	Celcon
Patch Hinge:	Die Cast Aluminium Alloy
Chrome Plate:	Electroplated Coating (Classification Al/NI206Crr)
Gold Plate:	Electroplated Coating (Classification Al/NI206Crr)
0	304 Stainless Counter Sunk 6g Screw 44.3mm, M6 x 12 Socket Screw 304 Stainless Steel
Screws:	Rivets RA4.4AS 3.2mm x 9.9mm
Australian Standard No(s):	AS1192 Electroplated Coatings
Glazing Vinyl	
Extruded PVC:	PVC Compound. FC 416000/FC 259808 Containing Biocide (prevents mould growth)
Glass	
Application:	Product suitable for 6mm toughened glass
Australian Standard No(s):	AS1288 & AS2208
Legal and Intellectual Property F	Rights and Protection
Applicable Design Registration No(s):	N/A
Patent(s):	N/A
Trade Mark(s):	611384, 641905, 649629, 632919
Copyright:	Applicable



201 - 205 Browns Road Noble Park North VIC 3174 Telephone: 03 9795 4444 Toll Free: 1800 334 070 Facsimile: 03 9795 4966

NSW BRANCH

2 / 11 Deadman Road Moorebank NSW 2170 Telephone: 02 9600 6600 Facsimile: 02 9600 9911

A.C.N. 006 422 500 **WA BRANCH**

DIAS ALUMINIUM PRODUCTS PTY. LTD.

73 - 75 Catalano Circuit Canning Vale WA 6155 Telephone: 08 9456 4044 Facsimile: 08 9456 4344 A.B.N. 96 299 380 495 QLD BRANCH

40 - 42 Newheath Drive Arundel QLD 4214 Telephone: 07 5500 0788 Facsimile: 07 5500 0799

FREESTYLETM BATH SCREEN SINGLE & DUAL PANEL

PRE-FABRICATED FRAMELESS BATH SCREEN SYSTEM

FEATURES & BENEFITS

FEATUREC	DENIFFITO
FEATURES	BENEFITS
FRAMELESS DESIGN:	Aesthetically pleasing the frameless design creates a spacious modern uncluttered designer bathroom.
6MM TOUGHENED SAFETY	Will not crack or splinter.
GLASS:	Provides optimal safety.
	Complies with Australian Standards AS2208 and AS1288.
POLISHED EDGES AND	Maximises safety with no sharp or dangerous corners or edges.
ROUNDED TOP CORNER DESIGN:	Aesthetically pleasing appearance compliments bathroom design/architecture.
	200mm radius glass panel.
RISE AND FALL 90° SELF- ALIGNMENT:	Bath Screen automatically aligns at 90° and seals with bath edge for optimal splash resistance, convenience and safety.
	Bath Screen will not 'wander' when in position over bath, due to the unique self-locating pivot block mechanism.
PREMIUM QUALITY AUSTRALIAN MADE CONSTRUCTION:	All Bath Screens are made in Australia with components and fittings manufactured from premium quality materials, which are guaranteed not to rust or corrode even in the most demanding of bathroom environments.
	Contoured profiles and component designs provide uncompromising quality and superb architectural appearance and finish.
QUICK AND SIMPLE TO INSTALL:	Cost effective, saving time and money/minimises cost.
	Provides excellent value for money.
POPULAR COLOUR RANGE:	Single and Dual Panel Bath Screens available in the following colour/finish combinations:
	Wall Jambs: White or Almond Cream powder coat and Bright Natural or Matt Natural anodised finishes.
	Hinge: White or Almond Cream powder coat, Chrome, Satin Chrome or Gold Plate Finishes (Special colours available on request).



201 - 205 Browns Road Noble Park North VIC 3174 Telephone: 03 9795 4444 Toll Free: 1800 334 070

Facsimile: 03 9795 4966 Facsimile: 02 9600 9911

NSW BRANCH 2 / 11 Deadman Road Moorebank NSW 2170 Telephone: 02 9600 6600

A.C.N. 006 422 500 WA BRANCH

DIAS ALUMINIUM PRODUCTS PTY. LTD.

73 - 75 Catalano Circuit Canning Vale WA 6155 Telephone: 08 9456 4044 Facsimile: 08 9456 4344

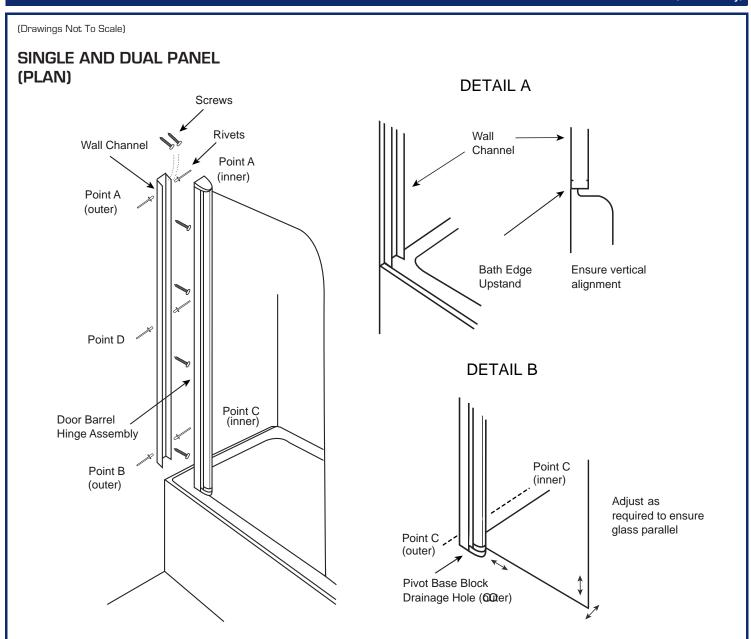
A.B.N. 96 299 380 495 **QLD BRANCH**

40 - 42 Newheath Drive Arundel QLD 4214 Telephone: 07 5500 0788 Facsimile: 07 5500 0799

FREESTYLE™ BATH SCREEN SINGLE & DUAL PANEL

PRE-FABRICATED FRAMELESS BATH SCREEN SYSTEM

GENERAL ASSEMBLY SCHEDULE (Guide Only)



SPECIAL NOTES:

Important Do not use the unit until the silicone has completely cured (typically allow 24 hours): the bond between the wall channel and the wall is an integral part of the installation. Only use silicone manufactured with UV stabiliser and mould inhibitor.

Please Note: These fitting instructions assume that there is a solid fixing point available for the wall channel attachment to the wall. Where it is found that there is insufficient fixing behind the wall lining, a suitably fixed and braced timber batten must be securely attached to the wall and the wall channel fitted to it.



201 - 205 Browns Road Noble Park North VIC 3174 Telephone: 03 9795 4444 Toll Free: 1800 334 070 Facsimile: 03 9795 4966

NSW BRANCH

2 / 11 Deadman Road Moorebank NSW 2170 Telephone: 02 9600 6600 Facsimile: 02 9600 9911

A.C.N. 006 422 500 WA BRANCH

DIAS ALUMINIUM PRODUCTS PTY. LTD.

73 - 75 Catalano Circuit Canning Vale WA 6155 Telephone: 08 9456 4044 Facsimile: 08 9456 4344 A.B.N. 96 299 380 495 QLD BRANCH

40 - 42 Newheath Drive Arundel QLD 4214 Telephone: 07 5500 0788 Facsimile: 07 5500 0799

FREESTYLETM BATH SCREEN SINGLE & DUAL PANEL

PRE-FABRICATED FRAMELESS BATH SCREEN SYSTEM

INSTALLATION INSTRUCTIONS

	INSTALLATION INSTRUCTIONS
SECTION PROVIDED	RECOMMENDED PROCEDURE
SINGLE PANEL INSTALLATION KIT SUPPLIED CONTAINS THE FOLLOWING:	 Fit wall channel to the wall as per general assembly schedule diagram; with the outside edge of the wall channel vertically aligned with the edge of the bath and the bottom of the wall channel touching the top of the bath (refer to Detail A on page 6).
6 x 63mm x 8g Stainless Steel Screws & Washers	The wall channel must be adequately secured and have a good bead of silicone between it and the wall to help distribute the weight of the bath screen to the wall lining. This process is especially critical when installing the dual panel bath screen door.
6 x 3.2mm Aluminium Pop Rivets 6 x Colour-coded Snap Caps and Plastic Washers	3. The six 63mm x 8g stainless steel screws and washers (supplied in the installation kit) are for attaching the wall channel to the wall and should be screwed directly through the wall channel (equally spaced with washers) into the structural sub-frame of the wall. Drill holes into the wall channel where required using a 4.2 - 4.5mm high speed drill bit. Alternative equivalent fixing may be required depending upon wall and sub-frame circumstances (e.g. timber or metal stud, concrete or masonry wall etc.).
1 x Allen Key (supplied with Dual Panel models only)	4. Slide the door barrel hinge assembly into the securely fixed wall channel and position the glass panel(s) parallel with the top of the bath by moving the screen in or out of the wall channel (refer to Detail B on page 6). Drill through the wall channel into the barrel hinge at approximately 40mm from the top of the door using a 3.3mm high speed drill bit at "Point A" (outer-side) and fit a 3.2mm pop rivet with plastic washer and snap cap. Ensure plastic washer is fitted onto pop rivet before fixing.
	5. After ensuring that the door remains level with the top of the bath, drill though the wall channel at "Point B" (outer-side) approximately 40mm from the bottom of the door, and fit a 3.2mm pop rivet, with plastic washer and snap cap. Ensure plastic washer is fitted onto pop rivet before fixing. The door should now hang unsupported and parallel with the top of the bath.
	6. Ensure the door is square and inline to the up stand edge on the bath (refer to Detail B on page 6) by pushing on the pivot base block at "Point C" (outer). When the door is correctly aligned, drill and fit a 3.2mm pop rivet, with plastic washer and snap cap at "Point C" (inner-side; approximately 40mm from the bottom of the door). Ensure plastic washer is fitted onto pop rivet before fixing.
	7. Once final check of door alignment has been achieved then three more fixing points need to be drilled and secured; one further 3.3mm hole needs to be drilled at "Point A" (inner-side) and a further two holes drilled at "Point D" (middle of the screen) on both inner and outer sides of the wall channel. Pop riveting with plastic washers and snap caps will complete the bath screen wall installation. Ensure plastic washer is fitted onto pop rivet before fixing.



201 - 205 Browns Road Noble Park North VIC 3174 Telephone: 03 9795 4444 Toll Free: 1800 334 070 Facsimile: 03 9795 4966

NSW BRANCH

2 / 11 Deadman Road Moorebank NSW 2170 Telephone: 02 9600 6600 Facsimile: 02 9600 9911

A.C.N. 006 422 500 WA BRANCH

DIAS ALUMINIUM PRODUCTS PTY. LTD.

73 - 75 Catalano Circuit Canning Vale WA 6155 Telephone: 08 9456 4044 Facsimile: 08 9456 4344 A.B.N. 96 299 380 495 QLD BRANCH

40 - 42 Newheath Drive Arundel QLD 4214 Telephone: 07 5500 0788 Facsimile: 07 5500 0799

FREESTYLETM BATH SCREEN SINGLE & DUAL PANEL

PRE-FABRICATED FRAMELESS BATH SCREEN SYSTEM

INSTALLATION INSTRUCTIONS

SECTION PROVIDED	RECOMMENDED PROCEDURE
SINGLE PANEL INSTALLATION: Cont	 Fit the spray flap supplied to the bottom edge of the door and silicone outside drainage hole of pivot base block to complete installation. Important Do not use the unit until the silicone has completely set (typically allow 24 hours): the bond between the wall channel and the wall is an integral part of the installation.
DUAL PANEL INSTALLATION KIT SUPPLIED CONTAINS THE FOLLOWING: 8 x 63mm x 8g Stainless Steel	For Dual Panel Bath Screen Only Use main steps of single panel installation instructions as per page 7 and 8. Important: when required, glass-to-glass hinges may need to be reversed depending on installation direction. Prior to reversing hinges ensure bath screen orientation is
Screws & Washers 6 x 3.2mm Aluminium Pop Rivets	correct. Rise and fall of base pivot block must be located at bottom of the bath screen. Additional hinge adjustment between the first and second panel is possible as follows:
6 x Colour-coded Snap Caps and Plastic Washers	Extreme Care Required a) Carefully remove the hinge screw clamp dress caps with a flat knife or similar device.
1 x Allen Key (supplied with Dual Panel models only)	b) With the first and second panels well secured with bottom edge of second panel protected, carefully slightly loosen (but do not undo) clamping screws on both hinges with the Allen Key supplied and adjust alignment. (If reversing hinges, completely undo Allen screws and reverse and firmly re-secure each hinge one at a time.)
	c) Adjust second panel relative location to first panel as desired.
	d) Re-tighten clamping screws and replace screw clamp dress caps.
	3. Fit water seal between dual panel glass then spray flaps to bottom edges of the screen.
	4. Silicone seal outside drainage hole of pivot base block to complete installation.
	Please Note: These fitting instructions assume that there is solid fixing available for the wall channel attachment to the wall. Where it is found that there is insufficient fixing behind the wall lining, a suitably fixed and braced timber batten must be securely attached to the wall and the wall channel fitted to it.



201 - 205 Browns Road Noble Park North VIC 3174 Telephone: 03 9795 4444 Toll Free: 1800 334 070 Facsimile: 03 9795 4966

NSW BRANCH

2 / 11 Deadman Road Moorebank NSW 2170 Telephone: 02 9600 6600 Facsimile: 02 9600 9911

A.C.N. 006 422 500 **WA BRANCH**

DIAS ALUMINIUM PRODUCTS PTY. LTD.

73 - 75 Catalano Circuit Canning Vale WA 6155 Telephone: 08 9456 4044 Facsimile: 08 9456 4344

A.B.N. 96 299 380 495 QLD BRANCH

40 - 42 Newheath Drive Arundel QLD 4214 Telephone: 07 5500 0788 Facsimile: 07 5500 0799

FREESTYLETM BATH SCREEN SINGLE & DUAL PANEL

PRE-FABRICATED FRAMELESS BATH SCREEN SYSTEM

PRICE LIST - 01/11/2013 (EXCLUDES G.S.T.)

FREESTYLE™	BATH SCREEN - SINGLE PANEL			
CODE	DESCRIPTION	WEIGHT	PRICE \$	WALL JAMB
FRBSSP	Freestyle Bath Screen Single Panel	18kg		AC-BN-MN-WH
FRBSSP/SPEC	Freestyle Bath Screen Single Panel Special	TBA		AC-BG-BN-MN-WH

FREESTYLETM	BATH SCREEN - DUAL PANEL				
CODE	DESCRIPTION	WEIGHT	PRICE \$	WALL JAMB	HINGE
					AC-WH
			22kg AC CP GP AC-W AC-W AC-W AC-W AC-W AC-W AC-W AC-W	СР	
				GP	
		Note	AC-WH		
			СР		
FRRSDP	FRBSDP Freestyle Bath Screen Dual Panel 22kg		GP		
TRESE		ZZNY		MN	SC
		WEIGHT			
				WH	СР
		e Bath Screen lail Panel 22kg			GP
FRBSDP/SPEC	Freestyle Bath Screen Dual Panel Special	TBA		AC-BN-MN-WH	AC-CP-GP-SC-WH

COLOUR KEY:	AC = ALMOND CREAM	AI = ALMOND IVORY	APO = APO GREY	BB = BRIGHT BRONZE	BG = BRIGHT GOLD
BL = BLACK	BN = BRIGHT NATURAL	BS = BRIGHT SATIN	BR = BROWN	CL = CLEAR	CP = CHROME PLATED
FR = FROST	GO = GOLD	GP = GOLD PLATED	MB = MATT BRONZE	MG = MATT GOLD	MN = MATT NATURAL
P/COAT = POWDER COAT	SC = SATIN CHROME	SV = SILVER	WB = WHITE BIRCH	WG = WILD GREY	WH = WHITE



201 - 205 Browns Road Noble Park North VIC 3174 Telephone: 03 9795 4444 Toll Free: 1800 334 070 Facsimile: 03 9795 4966

Moorebank NSW 2170 Telephone: 02 9600 6600

WA BRANCH 73 - 75 Catalano Circuit Canning Vale WA 6155

DIAS ALUMINIUM PRODUCTS PTY. LTD. A.C.N. 006 422 500

QLD BRANCH 40 - 42 Newheath Drive Arundel QLD 4214 Telephone: 07 5500 0788 Facsimile: 07 5500 0799

A.B.N. 96 299 380 495

NSW BRANCH 2 / 11 Deadman Road

Telephone: 08 9456 4044 Facsimile: 02 9600 9911 Facsimile: 08 9456 4344

FREESTYLETM BATH SCREEN SINGLE & DUAL PANEL

PRE-FABRICATED FRAMELESS BATH SCREEN SYSTEM

ORDER SHEET

FREESTYLE™ BATH SCREEN - SINGLE PANEL									
CODE	DESCRIPTION	WEIGHT		COLOUR	: / FINISH				
CODE	DESCRIF HON	WEIGHT 18kg	AC	BN	MN	WH			
FRBSSP	FreeStyle Bath Screen Single Panel	18kg							
FRBSSP/SPEC	FreeStyle Bath Screen Single Panel Special	TBA							

FREESTYLE™ BATH SCREEN - DUAL PANEL															
CODE			COLOUR / FINISH												
	DESCRIPTION	WALL JAMB	BN BN BN BN BN BN BE AC CP GP V					MN	WH						
		HINGE	AC	СР	GP	WH	AC	СР	GP	WH	SC	AC	СР	GP	WH
FRBSDP	FreeStyle Bath Screen Dual Panel	22kg													
FRBSDP/SPEC	FreeStyle Bath Screen Dual Panel Special	TBA													

COLOUR KEY:	AC = ALMOND CREAM	AI = ALMOND IVORY	APO = APO GREY	BB = BRIGHT BRONZE	BG = BRIGHT GOLD
BL = BLACK	BN = BRIGHT NATURAL	BS = BRIGHT SATIN	BR = BROWN	CL = CLEAR	CP = CHROME PLATED
FR = FROST	GO = GOLD	GP = GOLD PLATED	MB = MATT BRONZE	MG = MATT GOLD	MN = MATT NATURAL
P/COAT = POWDER COAT	SC = SATIN CHROME	SV = SILVER	WB = WHITE BIRCH	WG = WILD GREY	WH = WHITE

ACCOUNT NO:	CCOUNT NO:		DELIVERY / SHIPPING DETAILS:	
NAME:	-			
ADDRESS:				
				VIA:
ORDER NO: DA	ATE:			

INTERNAL DIAS USE: CONTINUOUS PRIORITY CUSTOMER SERVICE COMMITMENT							
ADMINISTRATOR:	PICKER:	PACKER:	DESPATCHER:				



201 - 205 Browns Road Noble Park North VIC 3174 Telephone: 03 9795 4444 Toll Free: 1800 334 070 Facsimile: 03 9795 4966

NSW BRANCH

2 / 11 Deadman Road Moorebank NSW 2170 Telephone: 02 9600 6600 Facsimile: 02 9600 9911

A.C.N. 006 422 500 **WA BRANCH**

DIAS ALUMINIUM PRODUCTS PTY. LTD.

73 - 75 Catalano Circuit Canning Vale WA 6155 Telephone: 08 9456 4044 Facsimile: 08 9456 4344

A.B.N. 96 299 380 495 QLD BRANCH

40 - 42 Newheath Drive Arundel QLD 4214 Telephone: 07 5500 0788 Facsimile: 07 5500 0799

FREESTYLE™ BATH SCREEN SINGLE & DUAL PANEL

PRE-FABRICATED FRAMELESS BATH SCREEN SYSTEM

ORDER SHEET & PRICE LIST - 01/11/2013: BROCHURE(S) & ARTWORK

BROCHURE(S) – FREESTYLE™ BATH SCREEN								
ORDER CODE	DESCRIPTION	PRICE	PER	ORDER QUANTITY				
ARTWORK	FREESTYLE BATH SCREEN Brochure - Artwork		1					
FSBSB	FREESTYLE BATH SCREEN Brochure - Blank		100					
FSBSO	FREESTYLE BATH SCREEN Brochure - Overprinted		1000					

Please Note:

- Artwork cost only applies for initial brochure or reset overprint set-up.
- Blank brochures available per 100.
- Overprinted brochures available per 1000 due to minimum run.

DIAS BROCHURE ARTWORK - FREESTYLETM BATH SCREEN SUPPLIED IN PDF (PORTABLE DOCUMENT FORMAT)

To order your Dias artwork please contact your Dias Sales Manager/Representative or Customer Service Sales Administration Representative who will be pleased to arrange for your requirements to be forwarded via email or mail directly to you or your Sales Promotion/Advertising provider (e.g. Local newspaper, etc.).

Alternatively, please fill in your name and address details in the area below and send via **fax 03 9795 4966** or **email <u>dias@dias.com.au</u>** to Dias (or visit our website at <u>www.dias.com.au</u>) and we will be pleased to immediately assist with your requirements.

Please contact me to make arrangements for supply of Dias Brochure Artwork requirements.							
4000 W T NO							
ACCOUNT NO:					DELIVERY / SHIPPING DETAILS:		
NAME:							
ADDRESS:							
					VIA:		
ORDER NO:	DATE:						
INTERNAL DIAS USE: CONTINUO	US PRIORITY CUSTOMER	SERVI	CE CO	MMITI	MENT		
,					PACKER:	DESPATCHER:	

NOTES:	

NOTES:	

NOTES:	

201 - 205 Browns Road Noble Park North VIC 3174 Telephone: 03 9795 4444 Toll Free: 1800 334 070 Facsimile: 03 9795 4966

NSW BRANCH

2 / 11 Deadman Road Moorebank NSW 2170 Telephone: 02 9600 6600 Facsimile: 02 9600 9911

QLD BRANCH

40 - 42 Newheath Drive Arundel QLD 4214 Telephone: 07 5500 0788 Facsimile: 07 5500 0799

WA BRANCH

73 - 75 Catalano Circuit Canning Vale WA 6155 Telephone: 08 9456 4044 Facsimile: 08 9456 4344





DIAS ALUMINIUM PRODUCTS PTY. LTD.

A.C.N. 006 422 500 A.B.N. 96 299 380 495

For more information visit: www.dias.com.au or email: dias@dias.com.au

Notice to Customers

While Dias has endeavoured to ensure that all representations, specifications, prices and descriptions contained in these materials are correct at the time of printing, product features, prices and specifications are subject to change without notice. Dias reserves the right to change or upgrade product specifications at anytime without notice. Specifications are subject to tolerances due to manufacturing conditions and between production cycles and sources. The information contained in this document may need to be read in conjunction with other materials and information available from Dias. Product specifications and range of options may vary by country. To the extent permitted by law, Dias excludes all liability, whether direct, indirect, special or consequential, arising from negligence or otherwise, for any non-compliance by any product with any specifications, descriptions, representations, pictures, colour or other information contained in this document. Where, by law, Dias is not permitted to exclude its liability, its liability will be limited to, at its discretion, fixing the goods, supplying the goods again or supplying equivalent goods. Authorised distributorship fabricator compliance requires componentry supply only in conjunction with extrusions to protect Copyright(s), Trademark(s), Design Registration(s), Patent(s) and Australian Design Award(s) registration status where applicable.

